


Cut shape out as one piece. Write one fact on each petal. Fold flaps in using the dotted lines as your guide. Tuck the last flap under so that book will stay closed.

## Pentagon Petal

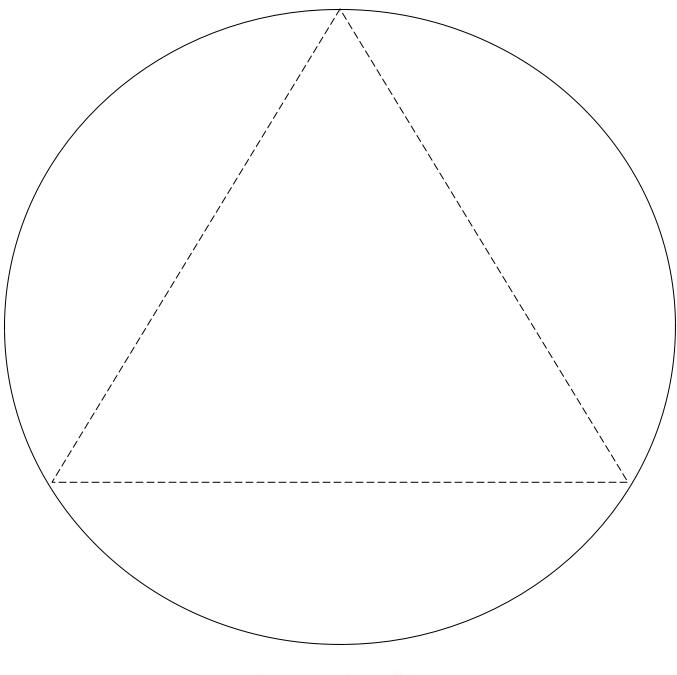


Cut shape out as one piece. Write one fact on each petal. Fold flaps in using the dotted lines as your guide. Tuck the last flap under so that book will stay closed.

www.h@mesch@Olshare.com

## Triangle Petal Large

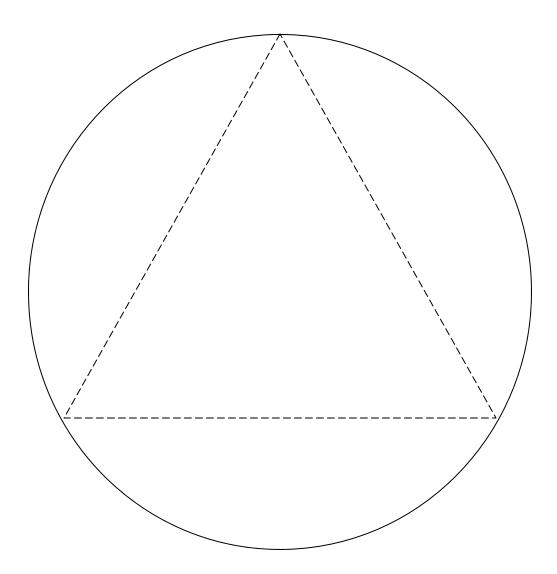
Cut shape out as one piece. Write one fact on each petal. Fold flaps in using the dotted lines as your guide. Tuck the last flap under so that book will stay closed.



www.h@mesch@@lshare.c@m

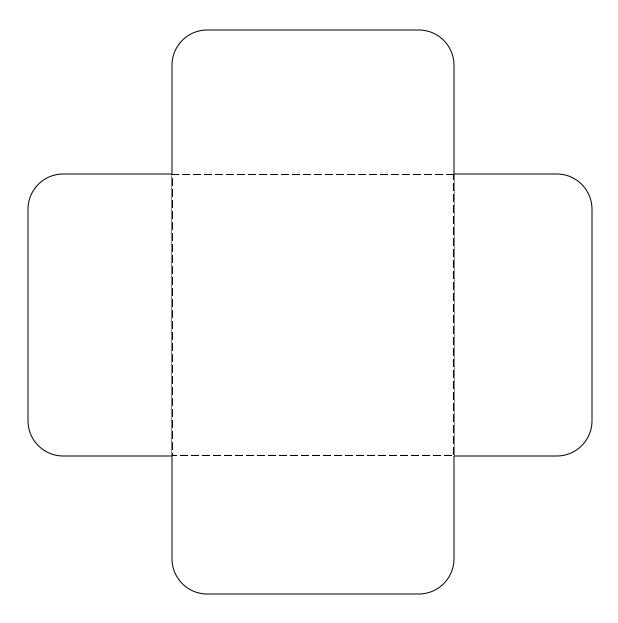
## Triangle Petal Small

Cut shape out as one piece. Fold flaps in using the dotted lines as your guide. Tuck the last flap under so that book will stay closed.



www.homeschoolshare.com

## Square Petal



You are looking at the inside of the book. Cut shape out as one piece. Fold flaps in using the dotted lines as your guide. Tuck the last flap under so that book will stay closed.

www.homeschoolshare.com